

NPCA Annual Report 2020 – Provider results

South Tyneside and Sunderland NHS Foundation Trust

Specialist MDT: South Tyneside and Sunderland NHS Foundation Trust

Data Quality

| | Diagnosing Trust | Specialist MDT |
|--------------------------------|------------------|----------------|
| No. of Cancer Registry records | 495 | 693 |
| Performance Status recorded | 52% | 47% |
| PSA completed | 94% | 89% |
| Gleason Score completed | 75% | 79% |
| TNM completed | 71% | 72% |
| Risk group assigned | 94% | 95% |

Disease Presentation

| | Specialist MDT | National |
|---|----------------|----------|
| No. of men with disease status determined | 664 | 49027 |
| Percentage of men diagnosed with metastatic disease | 17% | 13% |

Management

| | Specialist MDT | National |
|---|----------------|----------|
| No. of men diagnosed with low-risk localised disease | 42 | 3055 |
| Percentage of men with low-risk localised disease receiving radical treatment | 0% | 5% |
| No. of men diagnosed with locally advanced disease | 321 | 19663 |
| Percentage of men diagnosed with locally advanced disease receiving radical treatment | 68% | 71% |
| No. of men diagnosed with M1 (metastases) | 110 | 6136 |
| Percentage of men diagnosed with M1 (metastases) receiving docetaxel | 34% | 36% |

Patient experience of care

| | Specialist MDT | National |
|--|----------------|----------|
| No. of men diagnosed 1st April 18 - 30th Sept 18 who had radical treatment (surgery or radiotherapy) and were sent a questionnaire | 161 | 10750 |
| Percentage of men who responded | 82% | 78% |
| No. of men who completed CNS question | 128 | 8137 |
| Percentage of men who were 'given the name of a CNS' | 92% | 87% |

| | Specialist MDT | National |
|--|----------------|----------|
| No. of men who rated their overall care on a scale of 1-10 | 125 | 7878 |
| Percentage of men who rated their overall care as 8 or above | 90% | 91% |

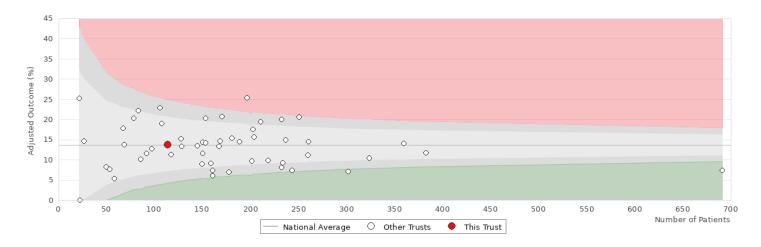
Outcome

| | Treatment Centre |
|---|------------------|
| No. of men who received radical prostatectomy (2018-2019) | 113 |
| Adjusted percentage of men who had an emergency readmission within 90 days of radical prostatectomy (%) | 14% |
| No. of men who received radical prostatectomy (2017) | 73 |
| Adjusted percentage of men experiencing at least one GU complication requiring a procedural/surgical intervention (%) | 13% |

Patient-reported outcomes

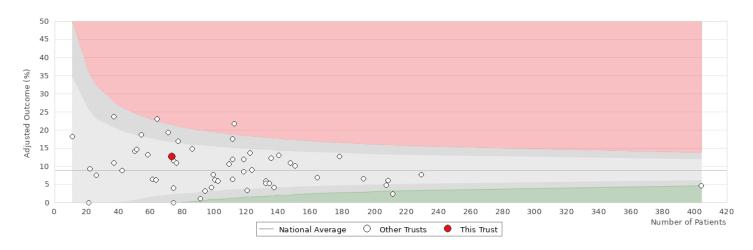
| | Treatment Centre |
|---|------------------|
| No. of men diagnosed 1st April 18 - 30th Sept 18 who received radical prostatectomy and were sent a questionnaire | 47 |
| Percentage of men who responded | 83% |
| No. of men who completed sufficient information for a validated EPIC-26 urinary incontinence score to be determined | 35 |
| Adjusted EPIC-26 urinary incontinence score (0=worst to 100=best) | 72 |
| No. of men who completed sufficient information for a validated EPIC-26 sexual function score to be determined | 38 |
| Adjusted EPIC-26 sexual function score (0=worst to 100=best) | 29 |

Adjusted funnel plot for the proportion of patients readmitted as an emergency within 90 days of radical prostatectomy by surgical centre in England and Wales.



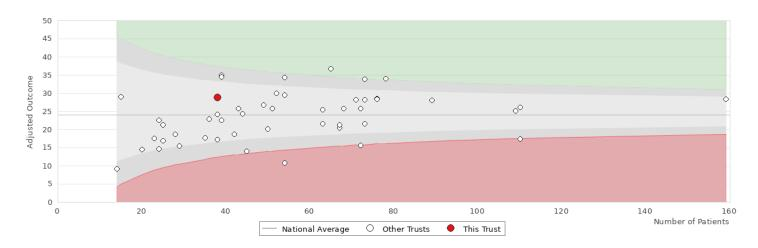
| Trust | Number | Adjusted |
|--|--------|----------|
| South Tyneside and Sunderland NHS Foundation Trust | 113 | 13.76% |

Adjusted funnel plot for the proportion of patients experiencing at least one genitourinary complication requiring a procedural/surgical intervention within 2 years of radical prostatectomy by surgical centre in England and Wales.



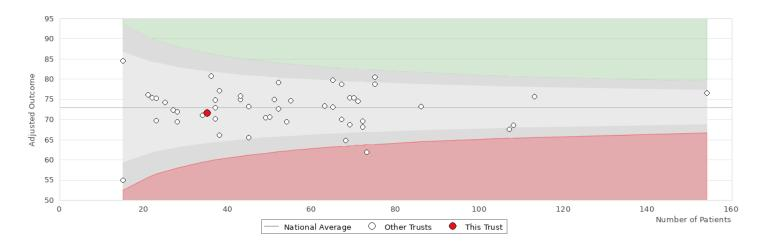
| Trust | Number | Adjusted |
|--|--------|----------|
| South Tyneside and Sunderland NHS Foundation Trust | 73 | 12.75% |

Adjusted funnel plot for the mean sexual function score after radical prostatectomy by surgical centre in England and Wales.



| Trust | Number | Adjusted mean score |
|--|--------|---------------------|
| South Tyneside and Sunderland NHS Foundation Trust | 38 | 28.94 |

Adjusted funnel plot for the mean urinary incontinence score after radical prostatectomy by surgical centre in England and Wales.



| Trust | Number | Adjusted mean score |
|--|--------|---------------------|
| South Tyneside and Sunderland NHS Foundation Trust | 35 | 71.68 |